


Universidad de Lima

Gestión de Servicios al Usuario

USA Trade: Guía básica de uso



[Home](#)
[Log-In Now](#)
[FREE TRIAL](#)
[GET EMAIL UPDATES](#)
[Account Maintenance Renew Here!](#)
[Subscribe Now!](#)
[About USA Trade Online](#)
[USA Trade Online Training Videos](#)
[2014 Release Schedule](#)
[2015 Release Schedule](#)
[Export Concordance](#)
[Import Concordance](#)
[Schedule B Search Engine](#)
[Guide To Foreign Trade Statistics](#)
[Other Foreign Trade Data Products](#)
[Census Bureau's Online Privacy Policy](#)
[Browser Requirements](#)
[Global Reach Blog](#)
[HELP](#)
[Frequently Asked Questions](#)
[Contact Us](#)
[Site Map](#)



[Click here to access the trade data.](#)

USA Trade[®] Online


[Ingresa](#)

The *Official* Source for U.S. Merchandise Trade Data

The Foreign Trade Division of the U.S. Census Bureau is pleased to bring you **USA Trade Online**! With this dynamic service, you can access import data for over 9,000 export commodities and 17,000 import commodities. USA Trade Online provides trade statistics using the Harmonized North American Industry Classification System (NAICS) commodity classification codes up to the 6-digit level.


Subscribe to **USA Trade Online** and obtain monthly and annual trade statistics at the district and port level, as well as state exports and imports! customized reports and charts that will keep you on the leading edge of your competition.

[U.S. Census Bureau](#) • [Economics & Statistics Administration](#) • [U.S. Department of Commerce](#)
1-800-549-0595 (option 4) • 301-763-2311 • eid.international.trade.data@census.gov



United States[™]
Census
Bureau

Powered by



Beyond
20/20

Si quieres saber sobre un producto que EE UU importa:

Data Source Selection Welcome to USA Trade ® *Online*.

Data are available through March 2015

Harmonized System (HS) District-level Data

Standard Report

[Imports](#)

[Exports](#)

Trade By Commodity

[Imports](#)

[Exports](#)

Country By Commodity

[Imports](#)

[Exports](#)

Haga clic en *Imports*, de
Trade By Commodity

Data are available through March 2015

Harmonized System (HS) Port-level Data

[Imports](#)

[Exports](#)

Data are available through March 2015

State Export Data (Origin of Movement)

[HS](#)

[NAICS](#)

Data are available through March 2015

State Import Data (State of Destination)

[HS](#)

[NAICS](#)

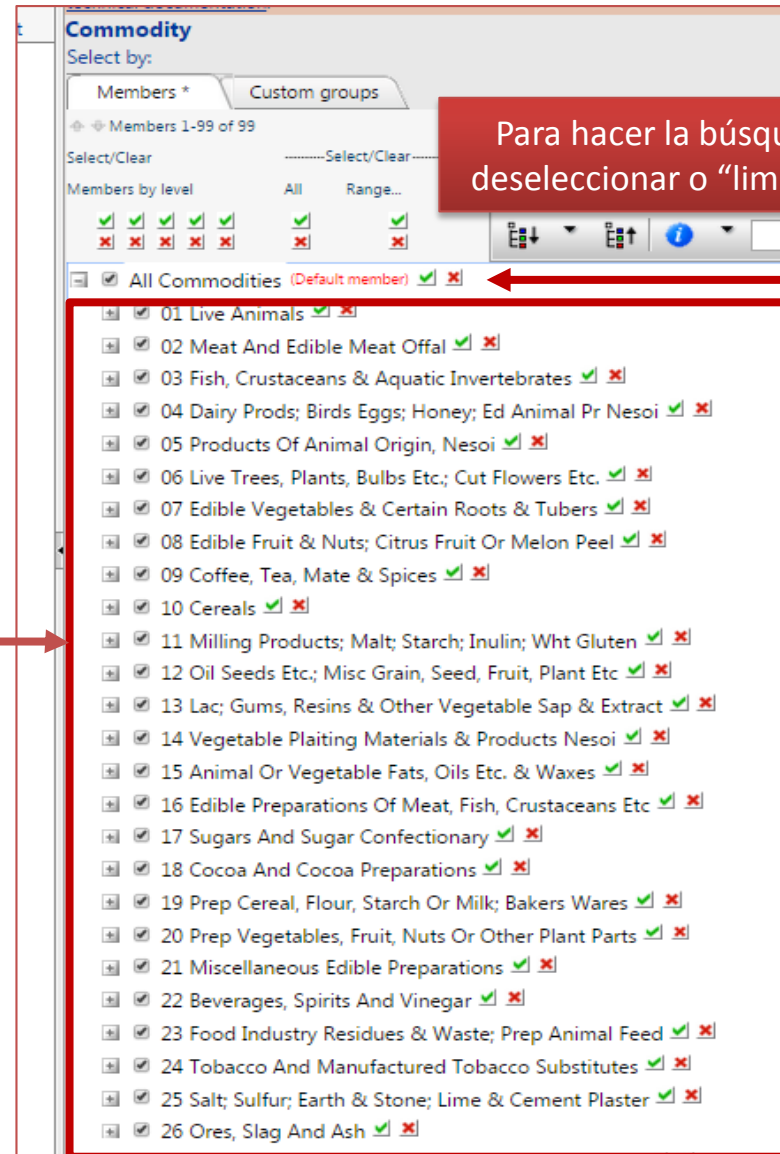
Data are available through March 2015

NAICS Data

[Exports and Imports](#)

* Si se trata de
productos que EE UU
exporta, clic en
Exports

Para hacer la búsqueda de un producto se debe deseleccionar o “limpiar” la lista haciendo clic en **X**



Members Custom groups

Members 1-99 of 99

Select/Clear Select/Clear


Members by level All Range...

Default member: All Commodities Tip: Use "Expand all" dropdown list to expand to a given level

01 Live Animals 02 Meat And Edible Meat Offal 03 Fish, Crustaceans & Aquatic Invertebrates 04 Dairy Prods; Birds Eggs; Honey; Ed Animal Pr Nesoi 05 Products Of Animal Origin, Nesoi 06 Live Trees, Plants, Bulbs Etc.; Cut Flowers Etc. 07 Edible Vegetables & Certain Roots & Tubers 08 Edible Fruit & Nuts; Citrus Fruit Or Melon Peel 09 Coffee, Tea, Mate & Spices 10 Cereals 11 Milling Products; Malt; Starch; Inulin; Wht Gluten 12 Oil Seeds Etc.; Misc Grain, Seed, Fruit, Plant Etc 13 Lac; Gums, Resins & Other Vegetable Sap & Extract 14 Vegetable Plaiting Materials & Products Nesoi 15 Animal Or Vegetable Fats, Oils Etc. & Waxes 16 Edible Preparations Of Meat, Fish, Crustaceans Etc 17 Sugars And Sugar Confectionary 18 Cocoa And Cocoa Preparations 19 Prep Cereal, Flour, Starch Or Milk; Bakers Wares

Hair sweater

Si quieres saber si EE UU importa chompas de alpaca de Perú y otros países, digita en esta caja el nombre del producto, en inglés. El término más cercano sería: *Hair sweater*. Luego clic en la lupa



▼ View

▼ Tools

▼ Help

Report contents

Instructions: [Watch tutorial](#)

Click on dimension names below and select members (on right) to include in your report

Measures ☐

Commodity ☒

Country ☒

District ☐

☒ Time ☐

Trade by Commodity - Imports

Author: U.S. Census Bureau: Foreign Trade Division USA Trade ® Online. Source: U.S. Import and error, and definitions, see [technical documentation](#).

Commodity

Select by:

Members *

Custom groups

Members 1-4 of 4

Select/Clear

Found members: Range...

Default member: All Commodities

☒

☒

☒

☒

☒

☒

☒

☒

☒

☒

☒

☒

☒

☒

☒

☒

Search results for: "hair" and "sweaters"

☐ 6110190015 Men's Sweaters Of Fine Animal Hair, Knit, Nesoi (doz)


☒ 6110190025 Boys' Sweaters Of Fine Animal Hair, Knit, Nesoi (doz)

☐ 6110190030 Women's Sweaters Of Fine Animal Hair, Knit, Nesoi (doz)

☒ 6110190040 Girls' Sweaters Of Fine Animal Hair, Knit, Nesoi (doz)

Marca el / los productos que necesitas

Luego, clic en *Country* para elegir los países



View Tools Help

Report contents

Instructions: [Watch tutorial](#)

Click on dimension names below and select members (on right) to include in your report

Measures ☐
Commodity ☐
Country ☒
District
Time ☐

Trade by Commodity - Imports

Author: U.S. Census Bureau: Foreign Trade Division USA Trade ® Online. Source: U.S. Import data, and definitions, see [technical documentation](#).

Country

Select by:

Members * Custom groups

Members 1-3 of 3

Select/Clear Select/Clear

Members by level All Range...

<input checked="" type="checkbox"/>	<input checked="" type="checkbox"/>	<input checked="" type="checkbox"/>	<input checked="" type="checkbox"/>	<input checked="" type="checkbox"/>	<input checked="" type="checkbox"/>
<input checked="" type="checkbox"/>	<input checked="" type="checkbox"/>	<input checked="" type="checkbox"/>	<input checked="" type="checkbox"/>	<input checked="" type="checkbox"/>	<input checked="" type="checkbox"/>

Default member: World Total Tip:

☒ World Total (Default member) ☒ ☒
☐ All Geographic Regions (World Total) ☒ ☒
☐ International Organizations and Trade Agreements ☒ ☒

Para seleccionar el país/países se debe deseleccionar o "limpiar" *World Total* dando clic en X

En este ejemplo vamos a elegir 3 países de América del Sur: Bolivia, Ecuador y Perú, para lo cual damos clic en *All Geographic Regions*, *South/Central America* y luego en *South America*

Measures ☐
Commodity ☐
Country ☐
District
Time ☐

Select by:
Members * Custom groups
Members 1-25 of 25
Select/Clear Select/Clear
Members by level All Range...
Default member: World

☐ World Total (Default member)
☐ All Geographic Regions (World Total)
☐ Africa
☐ Asia
☐ Australia and Oceania
☐ Europe
☐ North America
☐ South/Central America
☐ Central America and Caribbean
☐ South America
☐ Argentina
☒ Bolivia
☐ Brazil
☐ Chile
☐ Colombia
☒ Ecuador
☐ Falkland Islands (Islas Malvinas)
☐ French Guiana
☐ Guyana
☐ Paraguay
☒ Peru
☐ Suriname

Click on dimension names below and select members (on right) to include in your report

Measures ☒
Commodity ☒
Country ☒
District
Time ☒

error, and definitions, see [technical documentation](#).

Time
Select by:

Members * Time series *

Members 1-24 of 24

Select/Clear Select/Clear.....


Members by level All Range... Default member: March 2015 Tip: Use "Expand all" dropdown list to expand to a given level

☒ 1994
☐ 1995
☐ 1996
☐ 1997
☐ 1998
☐ 1999
☐ 2000
☐ 2001
☒ 2002 ☒
☒ 2003 ☒
☒ 2004 ☒
☒ 2005 ☒
☒ 2006 ☒
☒ 2007 ☒
☒ 2008 ☒
☒ 2009 ☒
☒ 2010 ☒
☒ 2011 ☒
☒ 2012 ☒
☒ 2013 ☒
☒ 2014 ☒
☒ 2015 through March ☒

[Show report](#)

Para indicar los años de su interés haga clic en *Time*, luego selecciónelos, por ej. 2013 al 2014

Por último clic en *Show report*









File

View

Help

Report contents
 Instructions: [Watch tutorial](#)
 Click on dimension names below to change or edit report contents

Measures ☒
 Commodity ☒
 Country ☒
 District ☐
 Time ☒

View as: **Table** | Chart |  |  |  |  |  | 

Trade by Commodity - Imports
 Author: U.S. Census Bureau: Foreign Trade Division USA Trade ® Online. Source: U.S. Import and Export Merchandise trade statistics
 confidentiality protection, nonsampling error, and definitions, see [technical documentation](#).
 Current date: 05/11/2015 12:31 PM (Eastern Daylight Time)
 ⬆ ⬇ Rows 1-6 of 6 ⬆ ⬇ Columns 1-11 of 11

Country

◀

Bolivia

▶

×

Drag dimensions here so they do not show as a row or column in table

		<input checked="" type="checkbox"/>	<u>2013</u>	<u>2014</u>	March 2015	February 2015	February 2015 - March 2015	M
		<input checked="" type="checkbox"/>	⬆ ⬇	⬆ ⬇	⬆ ⬇	⬆ ⬇	⬆ ⬇	⬆ ⬇
	Bolivia							
	Ecuador							
	Peru							
	Commodity							
	Value (Dollars)		4,830	14,522				
110190025 Boys' Sweaters...	Quantity		58	77				
	Unit Price		83.28	188.60				
	Value (Dollars)		14,915	20,580				
6110190040 Girls' Sweater...	Quantity		148	123				
	Unit Price		100.78	167.32				


Aparece la data del primer país seleccionado. Para ver el resto de países, haga clic en las flechas

USA Trade[®] Online

File View Help

Report contents
Instructions:
Click on dimension names below to change or edit report contents

Measures ☒
Commodity ☒
Country ☒
District
Time ☒

View as: Table Chart     

Trade by Commodity
Author: U.S. Census Bureau: F
confidentiality protection, no
Current date: 05/11/2015 3
Rows 1-6 of 6
Country - Bolivia

Table display settings...
Rearrange report...
Calculate values...
Scale values...
Suppress values...
Highlight values...

Time		2013	2014	March
Commodity	Measures	↑ ↓	↑ ↓	↑
6110190025 Boys' Sweaters...	Value (Dollars)	4,830	14,522	
	Quantity	58	77	
	Unit Price	83.28	188.60	
6110190040 Girls' Sweater...	Value (Dollars)	14,915	20,580	
	Quantity	148	123	
	Unit Price	100.78	167.32	

Para ordenar y visualizar los datos de los 3 países seleccionados en un solo cuadro, haga clic en este ícono y seleccione *Rearrange report...*

Seleccione *Country*

Rearrange report

Rows:

Commodity
Measures

Columns:

Time

Other:

Country

Move to column

Update report Cancel Help

View as: Table Chart

Trade by Commodity - Imports

Author: U.S. Census Bureau: Foreign Trade Division USA Trade © Online. Source: U.S. Import and Export Merchandise trade statistics. For information confidentiality protection, nonsampling error, and definitions, see [technical documentation](#).

Current date: 05/11/2015 3:24 PM (Eastern Daylight Time)

El término *Country* se
traslada a *Columns*

Rearrange report

Rows:
Commodity
Measures

Columns:
Time
Country

Other:

Selecciónelo y haga clic en
el conector < *Move to row*

Update report Cancel Help

View as: Table Chart

Trade by Commodity - Imports
Author: U.S. Census Bureau: Foreign Trade Division USA Trade ® Online. Source: U.S. Import and Export Merchandise trade statistics. For information on confidentiality protection, nonsampling error, and definitions, see [technical documentation](#).
Current date: 05/11/2015 3:24 PM (Eastern Daylight Time)

El término *Country* se trasladará a *Rows*. Selecciónelo y dé clic en el conector *Move up*

Rearrange report

Rows:

- Commodity
- Measures
- Country**

Time

Other:

Update Move up Cancel Help

View as: **Table** Chart

Trade by Commodity - Imports

Author: U.S. Census Bureau: Foreign Trade Division USA Trade © Online. Source: U.S. Import and Export Merchandise trade statistics. For information on confidentiality protection, nonsampling error, and definitions, see [technical documentation](#).

Current date: 05/11/2015 3:24 PM (Eastern Daylight Time)

Rows 1-6 of 6 Columns 1-11 of 11

El término *Country* subió de fila. El cuadro con los países seleccionados se presentará de acuerdo a este orden.

Rearrange report

Rows:

- Commodity
- Country**
- Measures

Columns:

- Time

Other:

Update report Cancel Help

View as: **Table** Chart

Trade by Commodity - Imports

Author: U.S. Census Bureau: Foreign Trade Division: U.S. Trade & Commerce Administration: Import and Export Merchandise Trade Statistics. For information on confidentiality protection, nonsampling error, and definitions, see [technical documentation](#).

Current date: 05/11/2015 3:24 PM (Eastern Daylight Time)

Rows 1-6 of 6 Columns 1-11 of 11

Para visualizar el cuadro haga clic en *Update report*

View as: **Table** Chart

Trade by Commodity - Imports
Author: U.S. Census Bureau: Foreign Trade Division USA Trade © Online. Source: U.S. Import and Export Merchandise trade statistics
Technical documentation.
Eastern Daylight Time)
1-11 of 11
Show as a row or column in table

Download report data

Time			2012	2013	March 2015	February 2015	February
Commodity	Country	Measures	↑ ↓	↑ ↓	↑ ↓	↑ ↓	↑ ↓
6110190025 Boys' Sweaters...	Bolivia	Value (Dollars)	11,445	4,830			
		Quantity	70	58			
		Unit Price	163.50	83.28			
	Ecuador	Value (Dollars)	592	2,206			
		Quantity	14	45			
		Unit Price	42.29	49.02			
	Peru	Value (Dollars)	2,756	3,787			
		Quantity	41	26			
		Unit Price	67.22	145.65			
6110190040 Girls' Sweater...	Bolivia	Value (Dollars)	16,129	14,915			
		Quantity	105	148			
		Unit Price	153.61	100.78			
	Ecuador	Value (Dollars)	9,690	7,838			
		Quantity	222	160			
		Unit Price	43.65	48.99			
	Peru	Value (Dollars)	25,951	127,714	2,280		
		Quantity	339	481	48		
		Unit Price	76.55	265.52	47.50		








Así se muestra ahora el cuadro, y ahora sí puedes leer los datos que requieres.

Clic en la flecha para descargar la tabla en Excel

Download report data to:

Download format: Comma-delimited ASCII format (*.csv)
 Comma-delimited ASCII format (*.csv)
 Semicolon-delimited ASCII format (*.csv)
 XML spreadsheet for Excel (*.xml)

OK Cancel

View as: Table Chart       

Trade by Commodity - Imports

Author: U.S. Census Bureau: Foreign Trade Division USA Trade ® Online. Source: U.S. Import and Export Merchandise data. For more information on data collection, nonsampling error, and definitions, see [technical documentation](#).

Current date: 05/11/2015 3:46 PM (Eastern Daylight Time)

↕ ↕ Rows 1-18 of 18 ↕ ↕ Columns 1-11 of 11

Drag dimensions here so they do not show as a row or column in table

Time			2012	2013	March 2015	February
Commodity	Country	Measures	↑ ↓	↑ ↓	↑ ↓	↑ ↓
6110190025 Boys' Sweaters...	Bolivia	Value (Dollars)	11,445	4,830		
		Quantity	70	58		
		Unit Price	163.50	83.28		
	Ecuador	Value (Dollars)	592	2,206		
		Quantity	14	45		
		Unit Price	42.29	49.02		
	Peru	Value (Dollars)	2,756	3,787		
		Quantity	41	26		
		Unit Price	67.22	145.65		
6110190040 Girls' Sweater...	Bolivia	Value (Dollars)	16,129	14,915		
		Quantity	105	148		
		Unit Price	153.61	100.78		
	Ecuador	Value (Dollars)	9,690	7,838		
		Quantity	222	160		
		Unit Price	43.65	48.99		

Despliega esta caja y selecciona *XML spreadsheet for Excel (*.xml)*. Luego clic en **OK**

	A	B	C	D	E	F	G	H	I	J	K	L	M	N
1	Trade by Commodity - Imports													
2	Current date: 05/11/2015 4:59 PM (Eastern Daylight Time)													
3														
4	Time													
5	Commodity	Country	Measures	2012	2013	March 2015	February 2015 - March 2015	March 2015 YTD	March 2014 YTD - March 2015		2014	2011	- 2014 Grow	
6	6110190025	Bolivia	Value (Dolla	11,445	4,830						14,522	2,148	576.07	
7			Quantity	70	58						77	15	413.33	
8			Unit Price	163.50	83.28						188.60	143.20	31.70	
9		Ecuador	Value (Dolla	592	2,206									
10			Quantity	14	45									
11			Unit Price	42.29	49.02									
12		Peru	Value (Dolla	2,756	3,787						19,337	12,090	59.94	
13			Quantity	41	26						66	199	-66.83	
14			Unit Price	67.22	145.65						292.98	60.75	382.25	
15	6110190040	Bolivia	Value (Dolla	16,129	14,915						20,580	14,041	46.57	
16			Quantity	105	148						123	117	5.13	
17			Unit Price	153.61	100.78						167.32	120.01	39.42	
18		Ecuador	Value (Dolla	9,690	7,838				438	-100.00	16,609	1,917	766.41	
19			Quantity	222	160				12	-100.00	420	99	324.24	
20			Unit Price	43.65	48.99				36.50	-100.00	39.55	19.36	104.22	
21		Peru	Value (Dolla	25,951	127,714	2,280		3,809	3,015	26.33	52,656	21,829	141.22	
22			Quantity	339	481	48		49	56	-12.50	478	212	125.47	
23			Unit Price	76.55	265.52	47.50		77.73	53.84	44.38	110.16	102.97	6.98	
24														
25														
26														
27														
28														
29														
30														
31														
32														
33														
34														
35														
36														
37														

Una vez que descargas el archivo, da clic en *Report* para visualizar esta tabla

CONTENTS

DLD_INFO

REPORT







Una vez que descargas el
archivo, da clic en *Report*
para visualizar esta tabla

CONTENTS

DLD_INFO

REPORT

Para grabar la hoja en *USA Trade on line*,
da clic en este ícono

View as: **Table** Chart      

Trade by Commodity - Imports
Author: U.S. Census Bureau: Foreign Trade Division US
confidentiality protection, nonsampling error, and definitions, see [technical documentation](#).
Current date: 05/11/2015 3:24 PM (Eastern Daylight Time)

Save report
Save report as...
Save report as...

Rows 1-6 of 6 Columns 1-11 of 11

Country - Bolivia | Drag dimensions here so they do not show as a row or column in table

Time		2012	2013	March 2015	February 2015	February 2015 - March 2015
Commodity	Measures					
6110190025 Boys' Sweaters...	Value (Dollars)	11,445	4,830			
	Quantity	70	58			
	Unit Price	163.50	83.28			
6110190040 Girls' Sweater...	Value (Dollars)	16,129	14,915			
	Quantity	105	148			
	Unit Price	153.61	100.78			

Save report







tutorial
ge or


Title:

Folder:

Notes:

OK Cancel Help


View as: **Table** Chart      

Trade by Commodity - Imports
Author: U.S. Census Bureau: Foreign Trade Division USA Trade © Online. Source: U.S. Import and Export Merchandise trade s
confidentiality protection, nonsampling error, and definitions, see [technical documentation](#).
Current date: 05/11/2015 3:24 PM (Eastern Daylight Time)
↕ ↕ Rows 1-6 of 6 ↕ ↕ Columns 1-11 of 11
Country - ◀ Bolivia ▶  Drag dimensions here so they do not show as a row or column in table

Asigna nombre al archivo

Puedes agregar notas

Por último da clic en *OK*



USA Trade[®] Online

▼ Help

Public reports **My reports**

Para ver el archivo guardado en la base, da clic en *My reports*

Data Source Selection

Welcome to USA Trade[®] Online.

Data are available through March 2015

Harmonized System (HS) District-level Data		
Standard Report	Imports	Exports
Trade By Commodity	Imports	Exports
Country By Commodity	Imports	Exports

Data are available through March 2015

Harmonized System (HS) Port-level Data		
	Imports	Exports

Data are available through March 2015

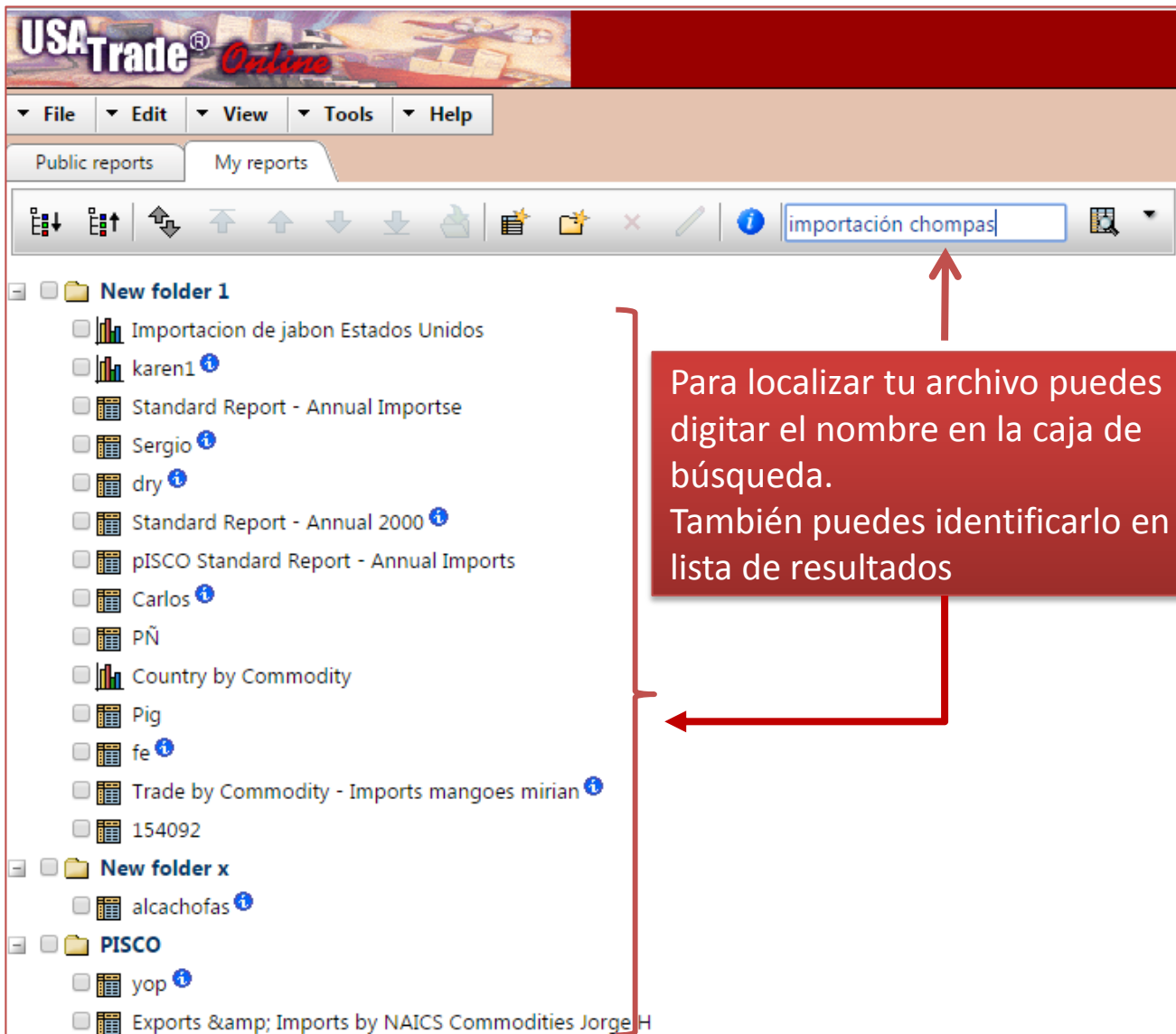
State Export Data (Origin of Movement)		
	HS	NAICS

Data are available through March 2015

State Import Data (State of Destination)		
	HS	NAICS

Data are available through March 2015

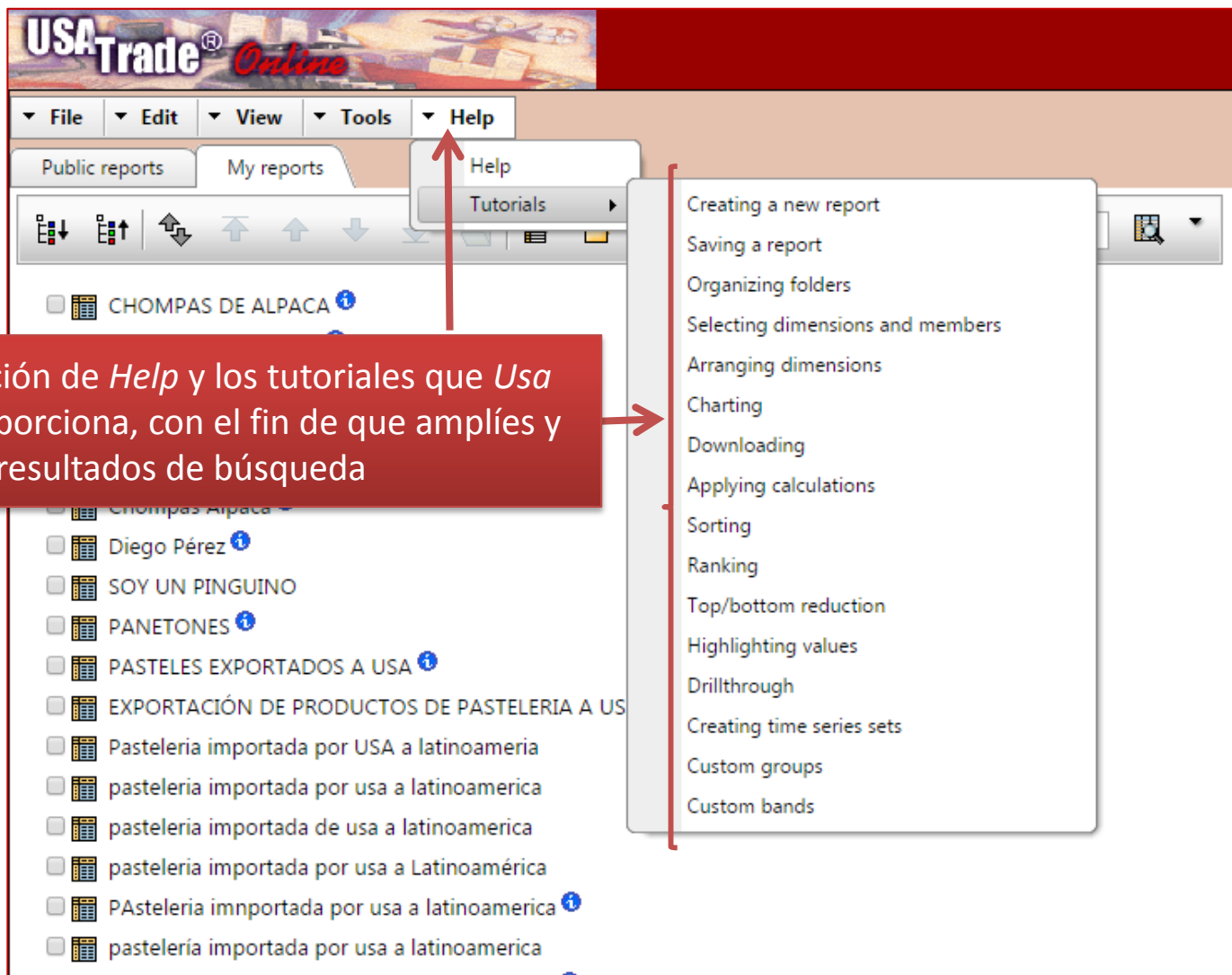
NAICS Data	
	Exports and Imports



The screenshot shows the USA Trade Online interface. At the top, there is a header with the USA Trade Online logo and a navigation bar with menus: File, Edit, View, Tools, and Help. Below the navigation bar, there are tabs for 'Public reports' and 'My reports'. A search bar is located on the right side of the interface, containing the text 'importación chompas'. Below the search bar, there is a list of search results. The results are organized into folders: 'New folder 1', 'New folder x', and 'PISCO'. Each folder contains a list of reports, each with a checkbox and a small icon. The reports include: 'Importacion de jabon Estados Unidos', 'karen1', 'Standard Report - Annual Importse', 'Sergio', 'dry', 'Standard Report - Annual 2000', 'pISCO Standard Report - Annual Imports', 'Carlos', 'PÑ', 'Country by Commodity', 'Pig', 'fe', 'Trade by Commodity - Imports mangoes mirian', '154092', 'alcachofas', 'yop', and 'Exports & Imports by NAICS Commodities Jorge H'.

Para localizar tu archivo puedes digitar el nombre en la caja de búsqueda.

También puedes identificarlo en la lista de resultados



The screenshot shows the USA Trade Online web application. At the top, there is a red header with the "USA Trade Online" logo. Below the header is a navigation bar with tabs for "Public reports" and "My reports". A menu bar contains "File", "Edit", "View", "Tools", and "Help". The "Help" menu is open, displaying a list of topics: "Help", "Tutorials", "Creating a new report", "Saving a report", "Organizing folders", "Selecting dimensions and members", "Arranging dimensions", "Charting", "Downloading", "Applying calculations", "Sorting", "Ranking", "Top/bottom reduction", "Highlighting values", "Drillthrough", "Creating time series sets", "Custom groups", and "Custom bands". A red arrow points from the "Help" menu to a red text box. Below the text box, a list of reports is visible, including "CHOMPAS DE ALPACA", "Diego Pérez", "SOY UN PINGUINO", "PANETONES", "PASTELES EXPORTADOS A USA", "EXPORTACIÓN DE PRODUCTOS DE PASTELERIA A US", "Pasteleria importada por USA a latinoamerica", "pasteleria importada por usa a latinoamerica", "pasteleria importada de usa a latinoamerica", "pasteleria importada por usa a Latinoamérica", "PAsteleria imnportada por usa a latinoamerica", and "pastelería importada por usa a latinoamerica".

Revisa la opción de *Help* y los tutoriales que *Usa Trade* te proporciona, con el fin de que amplíes y mejores tus resultados de búsqueda